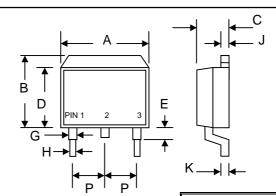


#### 10A HIGH VOLTAGE SURFACE MOUNT DUAL SCHOTTKY BARRIER RECTIFIER

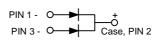
#### **Features**

- Schottky Barrier Chip
- Guard Ring Die Construction for Transient Protection
- Low Forward Voltage Drop
- Low Power Loss, High Efficiency
- High Surge Current Capability
- For Use in Low Voltage, High Frequency Inverters, Free Wheeling, and Polarity Protection Applications



#### **Mechanical Data**

- Case: D<sup>2</sup>PAK/TO-263, Molded Plastic
- Terminals: Plated Leads Solderable per MIL-STD-202, Method 208
- Polarity: See Diagram
- Weight: 1.7 grams (approx.)
- Mounting Position: Any
- Marking: Type Number
- Lead Free: For RoHS / Lead Free Version,
   Add "-LF" Suffix to Part Number, See Page 4



D <sup>2</sup> PAK/TO-263				
Dim	Min	Max		
Α	9.80	10.40		
В	9.60	10.60		
С	4.40	4.80		
D	8.50	9.10		
Е	2.80			
G	1.00	1.40		
Н	_	0.90		
J	1.20	1.40		
K	0.30	0.70		
Р	2.35	2.75		
All Dimensions in mm				

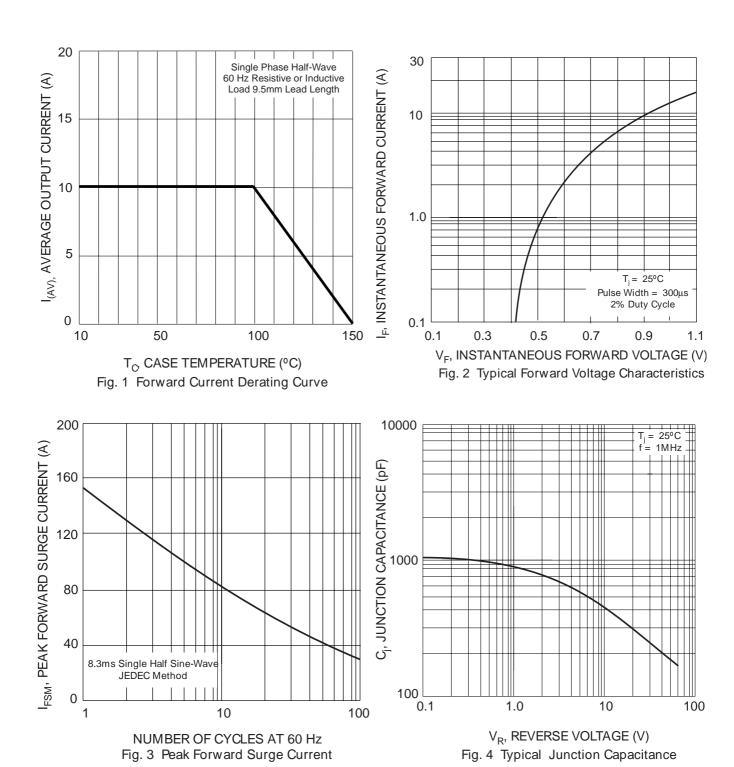
# Maximum Ratings and Electrical Characteristics @T<sub>A</sub>=25°C unless otherwise specified

Single Phase, half wave, 60Hz, resistive or inductive load. For capacitive load, derate current by 20%.

Characteristic		Symbol	SB10150DC	Unit
Peak Repetitive Reverse Voltage Working Peak Reverse Voltage DC Blocking Voltage		Vrrm Vrwm Vr	150	V
RMS Reverse Voltage		VR(RMS)	105	V
Average Rectified Output Current @T <sub>C</sub> = 100°C		lo	10	А
Non-Repetitive Peak Forward Surge Cu 8.3ms Single half sine-wave superimpos on rated load (JEDEC Method)		IFSM	150	А
Forward Voltage	@I <sub>F</sub> = 5.0A	VFM	0.92	V
Peak Reverse Current At Rated DC Blocking Voltage	@T <sub>A</sub> = 25°C @T <sub>A</sub> = 100°C	Irm	0.5 50	mA
Typical Junction Capacitance (Note 1)		Cj	600	pF
Typical Thermal Resistance (Note 2)		RθJC	3.0	°C/W
Operating and Storage Temperature Range		Тj, Тsтg	-65 to +150	°C

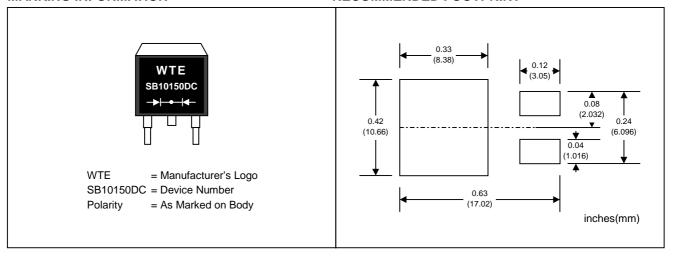
Note: 1. Measured at 1.0 MHz and applied reverse voltage of 4.0V D.C.

2. Thermal resistance junction to case mounted on heatsink.

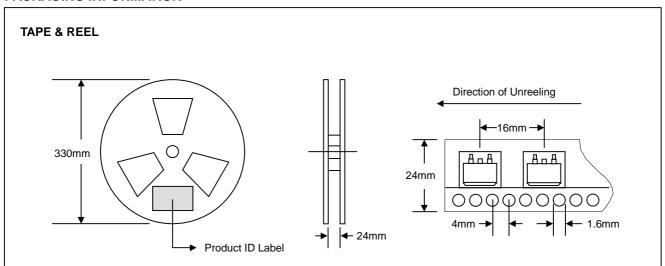


# **MARKING INFORMATION**

# **RECOMMENDED FOOTPRINT**



# **PACKAGING INFORMATION**



Reel Diameter (mm)	Quantity (PCS)	Inner Box Size L x W x H (mm)	Quantity (PCS)	Carton Size L x W x H (mm)	Quantity (PCS)	Approx. Gross Weight (KG)
330	800	340 x 337 x 45	800	370 x 370 x 420	6,400	15.0

Note: 1. Paper reel, white or gray color.

2. Components are packed in accordance with EIA standard 481-1 and 481-2.

#### **ORDERING INFORMATION**

Product No.	Package Type	Shipping Quantity
SB10150DC-T3	D <sup>2</sup> PAK	800/Tape & Reel

- Shipping quantity given is for minimum packing quantity only. For minimum
- order quantity, please consult the Sales Department.

  To order RoHS / Lead Free version (with Lead Free finish), add "-LF" suffix to part number above. For example, SB10150DC-T3-LF. 2.

Won-Top Electronics Co., Ltd (WTE) has checked all information carefully and believes it to be correct and accurate. However, WTE cannot assume any responsibility for inaccuracies. Furthermore, this information does not give the purchaser of semiconductor devices any license under patent rights to manufacturer. WTE reserves the right to change any or all information herein without further notice.

**WARNING**: DO NOT USE IN LIFE SUPPORT EQUIPMENT. WTE power semiconductor products are not authorized for use as critical components in life support devices or systems without the express written approval.

Won-Top Electronics Co., Ltd.

No. 44 Yu Kang North 3rd Road, Chine Chen Dist., Kaohsiung, Taiwan

**Phone:** 886-7-822-5408 or 886-7-822-5410

Fax: 886-7-822-5417 Email: sales@wontop.com Internet: http://www.wontop.com

We power your everyday.